





Unit 5: Getting Around
Review and Practice 1
Page 76

Lesson Outline

Warm-up

Reading

Listening

Consolidation

Wrap-up






Objectives


By the end of this lesson, students will be able to...


Vocabulary: Review: "stop, do not enter, turn left, turn right, no parking, near, behind, next to, opposite, in front of, go straight, go over, traffic lights, corner, bridge, on the left, on the right." **Structure**: Review: "What does that sign mean? It means "Stop". Where's the park? It's next to the library. How do I get to the swimming pool? Go straight. Then, turn left. It's on the right."





stop







turn right








turn left









no parking





do not enter








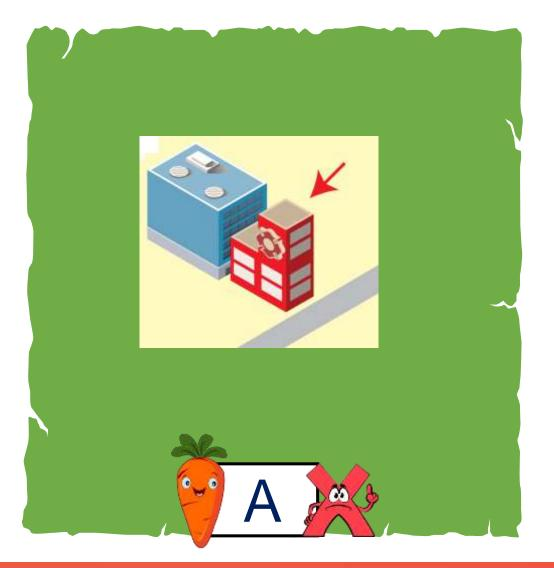
near









behind







Review & Practice 1







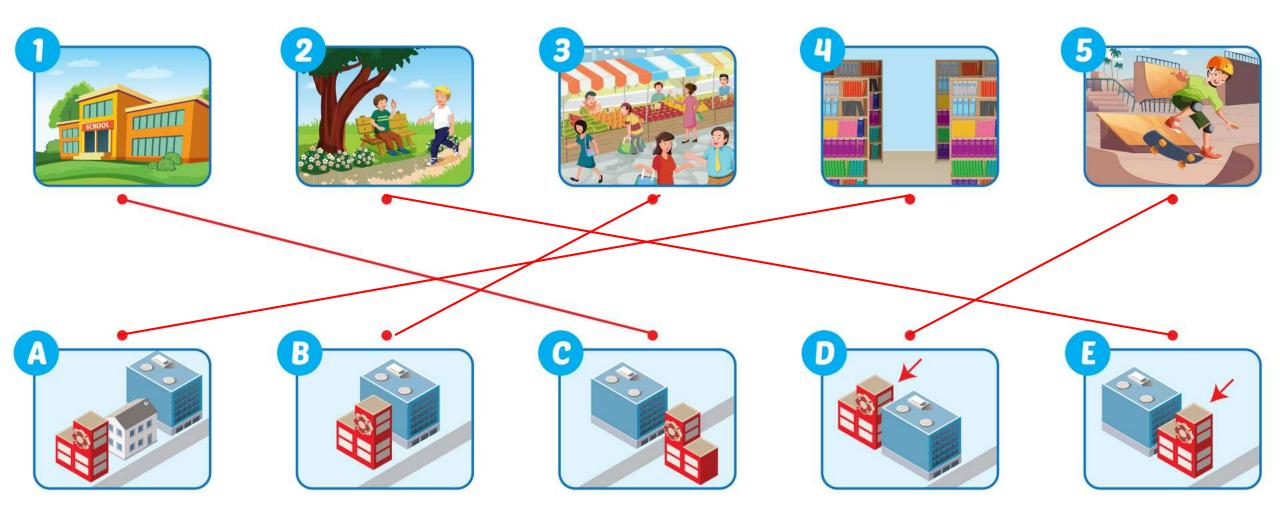




Listen and draw lines. 😭 🥢
















Look and read. Put a ($\sqrt{\ }$) or a (\times).



A: What does that sign mean?

B: It means "Stop".



A: What does that sign mean?







A: What does that sign mean?

B: It means "No parking"

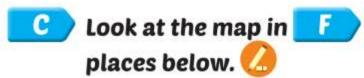





A: What does that sign mean?







on page 72. Give directions to the





Extra Practice WB, page 50



Look at the table and pictures. Look at the numbers.

Write the words and draw lines.

0	T	U	R	N	L	E	F	T
U	20	21	18	N 14	12	5	6	20

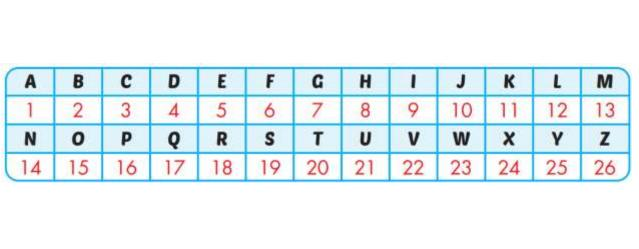
0	N	15	P	A	R	K		N	G
9	14	15	16	1	18	11	9	14	7

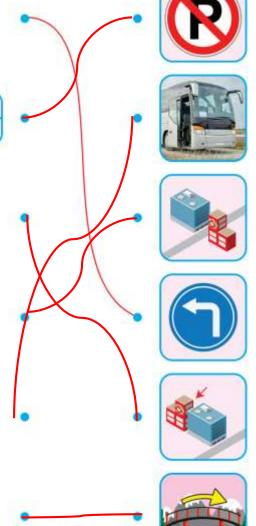
0	B	Ε	Н	N	D
9				14	

0	0	P	P	0	S		T	E
	15	16	16	15	19	9	20	5

A	B	Y	B	U	S
0	2	25	2	21	19

•	G 7	0	(0	V	E	R
•	7	15		15	22	5	18











Today's lesson

Vocabularies

Vocabulary: Review: " stop, do not enter, turn left, turn right, no parking, near, behind, next to, opposite, in front of, go straight, go over, traffic lights, corner, bridge, on the left, on the right."

Structures/ Sentence patterns Review: "What does that sign mean? It means "Stop". Where's the park? It's next to the library. How do I get to the swimming pool? Go straight. Then, turn left. It's on the right."



Homework

- Practice the vocabularies and structure; and make sentences using them.
- Do the exercises in **Tiếng Anh 4 i-Learn Smart Start WB** (page 50).
- Do the exercises in **Tiếng Anh 4 i-Learn Smart Start Notebook** (page 32).
- Prepare the next lesson (page 77 SB).
- Play the consolidation games in **Tiếng Anh 4 i-Learn Smart Start DHA App** on **www.eduhome.com.vn**

