

Unit 1: My new school

LESSON 2. A CLOSER LOOK 1

Objectives

After this lesson, students will be able to:

- use the words related to the topic My New

School;

- use the combinations:

to play, to do, to have, to study + Noun;

- pronounce the sounds /a:/ and $/\Lambda$ / correctly;

Kim's game

Look and remember in 1 minute.

Then write down.





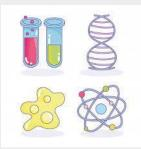




























Listen and repeat













compass

pencil sharpener

rubber/ eraser

pencil case

calculator













history

science

football

homework school bag

english









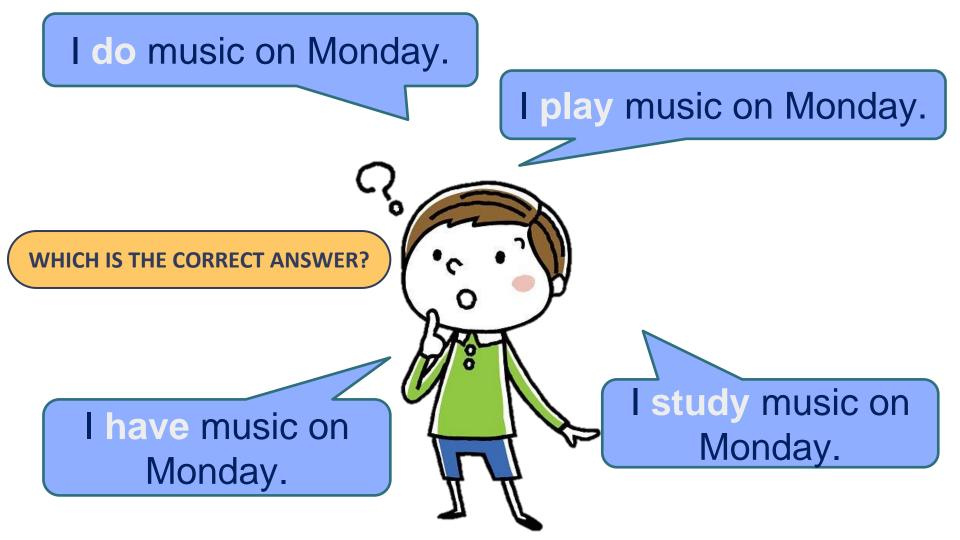


school lunch

lesson

exercise

music



Ex 2. (p 8) Work in pairs. Put the words below in the correct columns.

school lunch

exercise

CAN YOU ADD MORE WORDS TO EACH COLUMN?

work

music

do	have	study
		Tiave

Ex 3. (P 8) Put one of these words in each blank.

- 1. Vy and I often do our homework after school.
- 2. Nick plays <u>football</u> for the school team.
- 3. Mrs Nguyen teaches all my history lessons.
- 4. They are healthy. They do exercise every day.
- 5. I study Maths, English and science on Mondays.

Writing competition

Write at least 3 sentences about yourself everyday.

Example:

At school, we have English lessons on Monday and Tuesday.



PRONUNCIATION

/a:/ and $/\Lambda$ /

father and mother



Ex. 4 (p 8) Listen and repeat



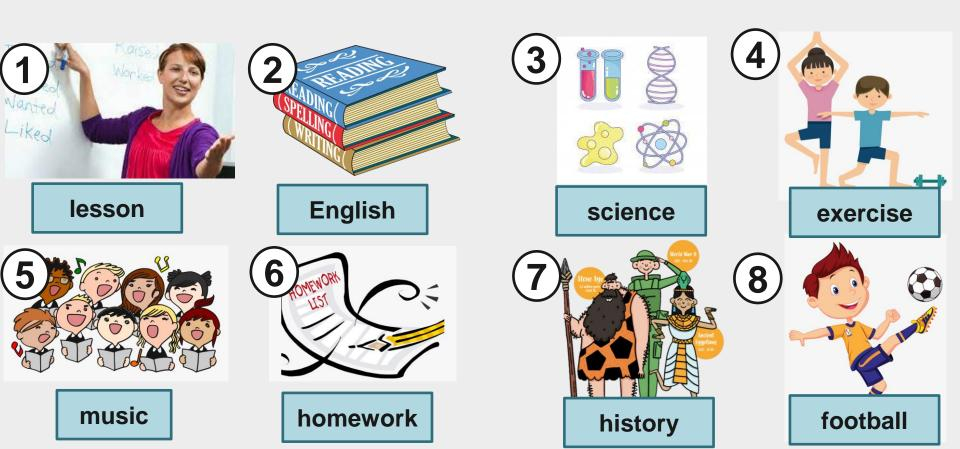
01 /a:/	(O2) ///	
smart	subject	
art	study	
carton	Monday	
class	compass	

Ex 5. (p 8) Cistee thedscapedst/co and //

- 1. My brother has a new compass.
- 2. Our classroom is large.
- 3. They look smart on their first day at school.
- 4. The art lesson starts at nine o'clock.
- 5. He goes out to have lunch every Sunday.

RECAP

Write their name under each picture.



Thank you!

Do you have any questions?